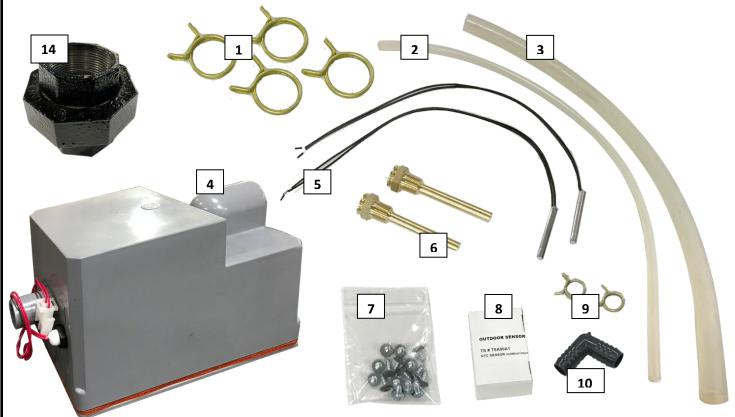
IN THE BOX

Models FCB 1000-6000


CREST & CONDENSING BOILER






Item No.	Description
1	1" HOSE CLAMPS (4X)
2	3/8" SILICONE HOSE*
3	1" SILICONE HOSE*
4	CONDENSATE TRAP
5	SYSTEM SENSORS (2X)
6	BULBWELLS (2X)
7	MOUNTING SCREWS

Item No.	Description
8	OUTDOOR SENSOR
9	3/8" HOSE CLAMPS (2X)
10	90° ELBOW
11	AIR INTAKE COVER*
12	6" SS to PVC ADAPTER ◆
13	AIR INLET COLLAR & GASKET *
14	GAS UNION*







and up ONLY